### **Auditor Renewal**

November 21, 2019



**Resolution 1404** 

#### **Auditor Renewal Process**

- Coulter & Justus' five-year contract expiring
- Discussion with Audit Committee on extension for an additional three years
- Received proposal from Coulter & Justus for financial, retirement systems, and Project Help audits
- Fee structures virtually unchanged
- Audit Committee recommended to move forward with proposal

# **Proposed Fees**

	Current Year	2020	2021	2022
KUB	\$105,000	\$105,000	\$105,000	\$106,000
Pension Plan	\$20,750	\$20,750	\$20,850	\$20,950
401(k) Plan	\$16,500	\$16,500	\$16,600	\$16,700
OPEB Trust	\$11,500	\$11,500	\$11,750	\$12,000
Project Help	\$4,000	\$4,000	\$4,000	\$4,000

#### **Resolution 1404**

- Requests City Council approval of audit engagement with Coulter & Justus for audits beginning 2020
- Authorizes President & CEO to execute agreement with Coulter & Justus



# **Long-term Natural Gas Supply Contract**

### November 21, 2019



**Resolution 1405** 

# **Current Gas Purchasing Practices**

- Most gas bought from large producers or marketers
  - Year-round
  - Winter or summer only
  - Monthly
  - Daily
- Total daily purchase volumes vary greatly
  - Peak winter purchase 60,000 Dth/d (dekatherm per day)
  - Low summer purchase 12,000 Dth/d
- Duration
  - Most contracts are from 1 to 5 years
  - Board authority required for >6 years

# **Proposed Long-term Gas Supplier**

- Tennergy Corporation
  - A Tennessee Energy Acquisition Corporation
  - Experienced supplier
- Tennergy pre-pays for their gas supply
- Pre-pay relies on favorable interest rate environment
- Requires long-term, year-round gas purchase
- Provides significant savings

# **Proposed Contract Details**

- Up to 31-year contract
- Average daily purchase commitment of 2,800 Dth
- First period discount to market price gas of at least \$0.30 per Dth
  - \$307,000 initial annual savings
  - Potential \$9,210,000 savings over term

#### **Resolution 1405**

- Authorizes execution of natural gas supply contract with Tennergy
  - Up to 31-year term
  - Average daily volume 2,800 Dth/d
  - Minimum savings of \$0.30 per Dth for initial period
- Authority to sign contract expires June 30, 2020

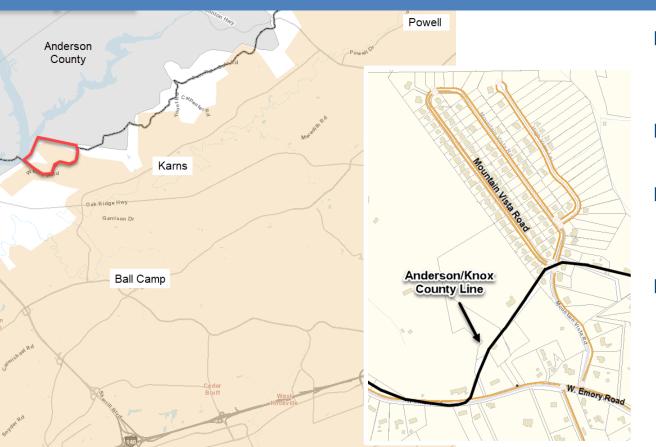


#### **Natural Gas Customer Transfer to PCUD**

### **November 21, 2019**



# **Emory Vista Subdivision**



- Approximately 100 customers in Anderson County
- Served by KUB since 2001
- Transfer helps better define service boundaries
- Customers to receive communication in advance of transfer

#### **Resolution 1406**

- Authorizes the transfer of natural gas facilities and service rights for Emory Vista Subdivision to PCUD
- Authorizes the execution of any documents necessary for the transfer
- Authorizes those actions necessary to accomplish the transfer



### 10-Year Plan Financial Discussion

### November 21, 2019





#### Our **Vision**:

KUB exists to serve its customers, improving their quality of life by providing utility services that are safe, reliable and affordable.

#### Shared Values:

- We value the safety and well-being of our customers and employees.
- We value fairness, and try always to make decisions that provide the greatest good for the most people.
- We are in a position of trust and hold ourselves to high ethical standards.
- We improve the value of our services through efficiency, innovation and communication.
- We value the commitment and hard work of our employees.
- We are environmentally responsible in our operations and support the sustainability of our communities' natural resources.
- We participate in the communities we serve.

#### Our **Mission**:

Our mission is to act as good stewards of our communities' resources: utility assets, customer dollars, and the environment. We work to safeguard those resources and enhance their value for the people of the communities we serve and generations to come.

#### We Measure Our Success by:

**Customer Satisfaction** 

System Performance

Financial Performance

Safety Performance

#### Keys to Success:

#### **Managing Our Utility System Infrastructure**

Electric

**Natural Gas** 

Water

Wastewater

Improving The Customer Experience

Investing in A Skilled, Diverse Work Force Managing Our Finances Effectively

Partnering For Economic Development Meeting Or Exceeding Regulatory Standards

Being Environmentally Responsible

#### 10-Year Plan Reflects Our Vision

- Continue Century II and Water Plant Resiliency
- Complete advanced meter deployment in 2020
- Complete Consent Decree in 2021
- Maintain balanced funding plan
- O&M and Capital savings
- Lower level of rate increases
- Lower system debt levels

#### **New Three-Year Rate Forecast**

- No electric rate increases for two years
- No natural gas rate increases for three years
- Wastewater rates reduced from prior projections
- No increase in basic service charges
- Pilot Time of Use electric rate options for residential and business customers

### **New Rate Forecast Benefits Customers**

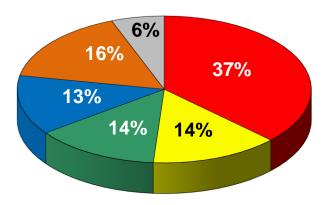
FY 21 – 23 Rate Increases	New Forecast	Prior Forecast	3-Year Residential Bill Savings*
Electric	0%, 0%, 1%	1%, 1%, 1%	\$78
Natural Gas	0%, 0%, 0%	1%, 1%, 1%	\$36
Water	5%, 5%, 5%	5%, 5%, 5%	
Wastewater	2.3%, 2.3%, 2.3%	3.5%, 3.5%, 3.5%	\$36
			\$150

<sup>\*</sup> Compared to Prior Forecast

# **Average Monthly Bill Impacts**

201,000 Residential Households

Only 16% Have all Four Services



- **Electric only**
- □ Gas only
- **Electric and Gas**
- Electric, Water, and Wastewater
- All four
- Other

	FY 21	FY 22	FY 23
Electric			\$1.00
Natural Gas			
Water	\$1.50	\$1.50	\$1.50
Wastewater	\$1.50	\$1.50	\$1.50

- Water and Wastewater increases reflected on August bills
- Electric and Natural Gas increases reflected on November bills

Rate increases applied to Commodity Charges; No increase in Basic Service Charges

### **New 10-Year Plan Reflects Less Debt**

Debt (L.T. Bonds)	New Plan	Prior Plan	Change
Electric	\$148M	\$246M	(\$98M)
Natural Gas	\$47M	\$52M	(\$5M)
Water	\$142M	\$150M	(\$8M)
Wastewater	\$123M	\$189M	(\$66M)
Capital Investment	New Plan	Prior Plan	Change
Electric	\$674M	\$753M	(\$79M)
Natural Gas	\$255M	\$246M	\$9M
Water	\$344M	\$339M	\$5M

### **Electric and Natural Gas Debt Levels**

	Electric Debt	Electric Debt %	Natural Gas Debt	Natural Gas Debt %
FY 19	\$322M	46%	\$115M	33%
FY 24	\$330M	42%	\$95M	25%
FY 29	\$265M <b>↓</b>	33% ↓	\$93M <b>\</b>	23% ↓

### Water and Wastewater Debt Levels

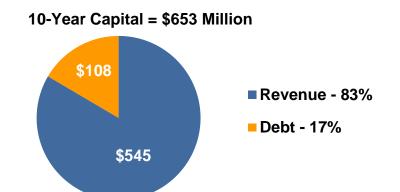
	Water Debt	Water Debt %	Wastewater Debt	Wastewater Debt %
Current	\$193M	51%	\$512M	61%
FY 24	\$238M	49%	\$507M	54%
FY 29	\$240M <b>†</b>	41% 👃	\$475M <b>↓</b>	48% ↓

# **Key Assumptions and Indicators**

	Electric	Gas *	Water	Wastewater
Annual Customer Additions	1,600 – 1,700	1,200 – 1,300	315	375
Residential Annual Use	0.5% ↓	1% ↓	1% ↓	1% ↓
Interest Rate on New Debt	<b>-</b>	4.0	- 5.0%	<b></b>
Term of New Debt	<b>-</b>	30	Years —	
Debt Ratio (Short-Term)	45% or less	35% or less	50% or less	60% or less
Debt Ratio (Long-Term)	40% or less	25% or less	45% or less	50% or less
Debt Coverage	3.0 or more	3.0 or more	2.0 or more	1.5 or more

<sup>\* 6%</sup> warmer than normal winter for Gas

# **Electric Plan Funding Summary**



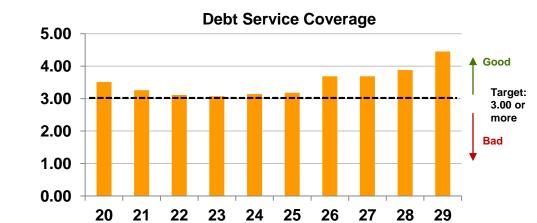
	Electric Bonds	Debt Ratio 45% or less
July 1, 2019	\$322M	46%
(+) New Bonds	\$ 87M	
(-) Payments	\$ 79M	
June 30, 2024	\$330M	42%
(+) New Bonds	\$ 21M	
(-) Payments	\$ 86M	
June 30, 2029	\$265M	33%

#### **Rate Increases for Consideration**

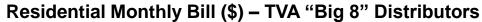
FY 21	FY 22	FY 23
		1%

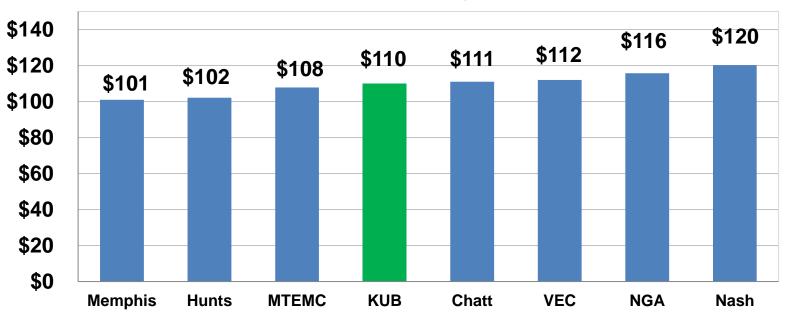
#### **Future Projected Rate Increases**

FY 24	FY 25	FY 26	FY 27	FY 28	FY 29
1%	1%	1%	1%	1%	1%



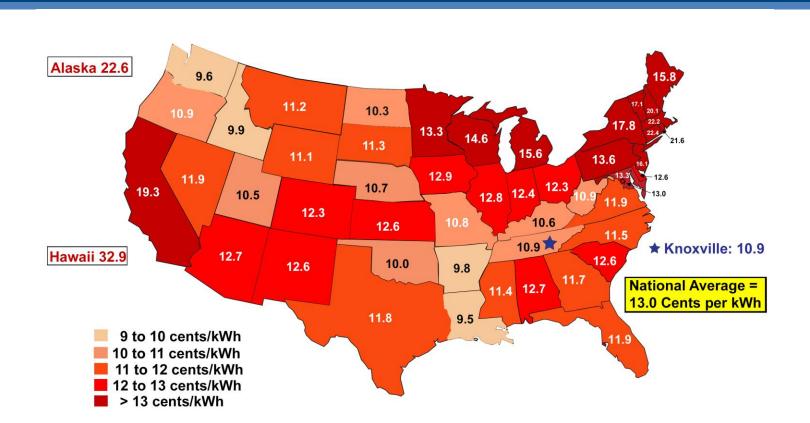
# **Electric Residential Bill Comparison**



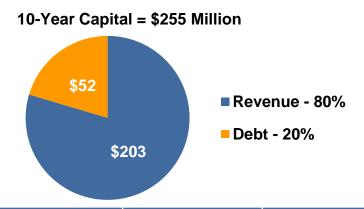


1,000 kWh typical monthly use

# KUB's Residential Electric Rates Below National Average



# **Natural Gas Plan Funding Summary**



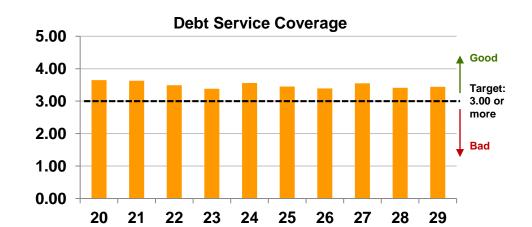
	Gas Bonds	Debt Ratio 35% or Less
July 1, 2019	\$115M	31%
(+) New Bonds	\$ 16M	
(-) Payments	\$ 36M	
June 30, 2024	\$ 95M	25%
(+) New Bonds	\$ 36M	
(-) Payments	\$ 38M	
June 30, 2029	\$ 93M	23%

#### **Rate Increases for Consideration**

FY 21	FY 22	FY 23

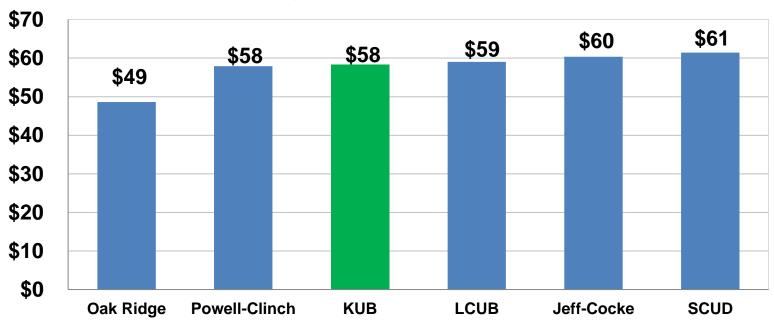
#### **Future Projected Rate Increases**

FY 24	FY 25	FY 26	FY 27	FY 28	FY 29
0.5%	0.5%	0.5%	0.5%	0.5%	0.5%



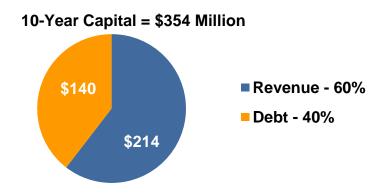
# Natural Gas Residential Bill Comparison





Average monthly bill for 607 normalized annual therms

# Water Plan Funding Summary



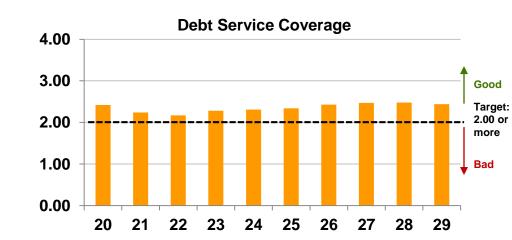
	Water Bonds	Debt Ratio 50% or Less
July 1, 2019	\$193M	51%
(+) New Bonds	\$ 85M	
(-) Payments	\$ 40M	
June 30, 2024	\$238M	49%
(+) New Bonds	\$ 55M	
(-) Payments	\$ 53M	
June 30, 2029	\$240M	41%

#### **Rate Increases for Consideration**

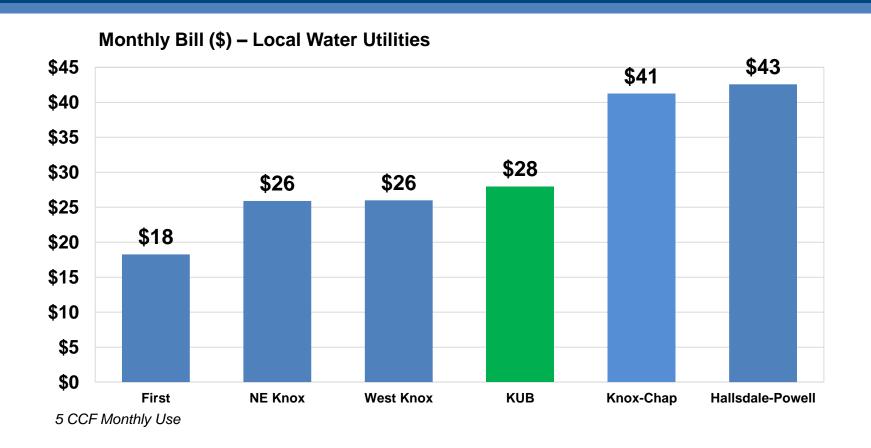
FY 21	FY 22	FY 23
5%	5%	5%

#### **Future Projected Rate Increases**

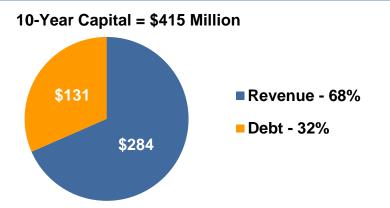
FY 24	FY 25	FY 26	FY 27	FY 28	FY 29
5%	5%	5%	4%	4%	4%



# Water Residential Bill Comparison



# Wastewater Plan Funding Summary



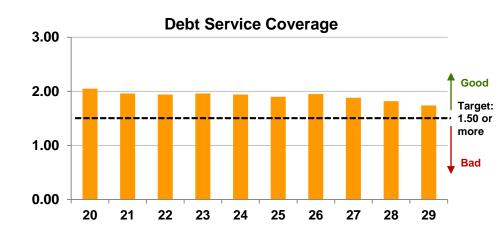
	Wastewater Bonds	Debt Ratio 60% or Less√
July 1, 2019	\$512M	61%
(+) New Bonds	\$ 73M	
(-) Payments	\$ 78M	
June 30, 2024	\$507M	54%
(+) New Bonds	\$ 58M	
(-) Payments	\$ 90M	
June 30, 2029	\$475M	48%

#### **Rate Increases for Consideration**

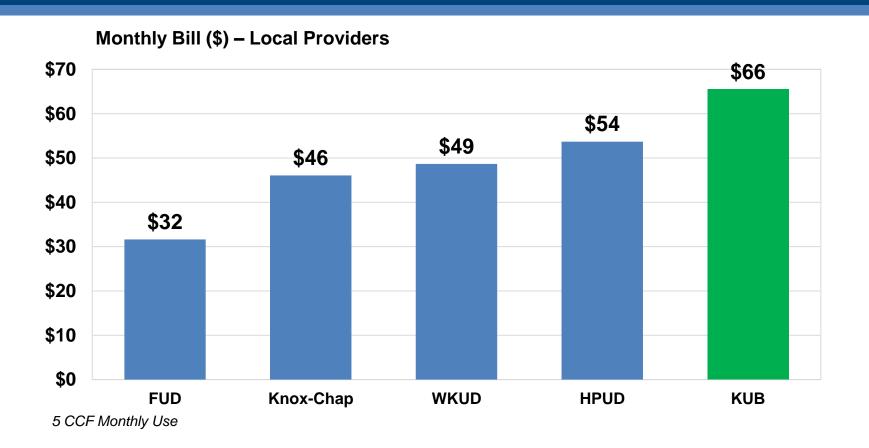
FY 21	FY 22	FY 23
2.25%	2.25%	2.25%

#### **Future Projected Rate Increases**

FY 24	FY 25	FY 26	FY 27	FY 28	FY 29
2%	2%	2%	1%	1%	1%



# Wastewater Residential Bill Comparison



# **Century II Funding Considerations Timeline**

August 2019	Three-Year Rates Forecast	<b>/</b>
October 2019	Century II Update	<b>✓</b>
November 2019	10-Year Plan Financial Discussion	<b>✓</b>
January 2020	Rate Structure Discussion	
February 2020	Rate Structure Discussion	
April 2020	Financial Workshop	
May 2020	FY 21 Budget, Rates, and Debt Considerations	
June 2020	Rates (Second Reading)	



### **Smart Thermostat Pilot**

### November 21, 2019



#### **Smart Thermostat Pilot**

- TVA, in partnership with KUB, piloting smart thermostats to manage system peaks
- Participating customers receive a free, installed Ecobee smart thermostat
- TVA may adjust temperature settings by 1-4 degrees during peak demand events, up to 18 times a year
- Pilot is 2,000 smart thermostats for two years



# **Eligibility Requirements**

- Residential electric service with KUB
- Electric heat
- Wi-Fi service in their home
- Advanced meter
- Completed an eScore energy audit
- Scored a minimum of "6" on attic insulation and air sealing









# National Organization for Workforce Diversity Award

**November 21, 2019** 



# **Organization and Event Overview**

- National Organization on Workforce Diversity
  - Helps advance workforce diversity initiatives
  - Chapters in Memphis,
     Chattanooga, Nashville
- Inaugural Inclusive Knoxville Luncheon and Awards held on November 12, 2019



# **KUB Named Diversity & Inclusion Champion**

- NEXT Award
  - Renee Kesler
- Diversity and Inclusion Champion
  - KUB
- Diversity Pioneer in Education
  - Knoxville College
- Diversity Trailblazer
  - Theotis Robinson



#### **Current Initiatives**

- Diversity Team in place to oversee program
- Continued focus on diversity in employment
- Continued focus on employee development and training

